

Working with you every step of the way

Our extensive R&D investment is directed at meeting the challenges of the fast-changing food industry around the globe.

We aim to support our partners fully, from the very start of the buying process, and you will find many equipment brochures, visual animations and case studies available on our website. When you are ready to make contact, a well-resourced network of Ishida companies, distributors and agents, extending across Europe, the Middle East and Africa, can provide advice and organise demonstrations and trials.

Installation is rapid and efficient. For integrated packing lines, we use proven project management techniques and methodologies, tuned to your key objectives and specifications.

A dedicated pan-European service engineering team helps to maximise the performance, functionality and reliability of our installed base. In addition, spares facilities are strategically placed throughout the territory, offering 24-hour delivery in



helpline • spares • service • training





ISHIDA EUROPE LIMITED Kettles Wood Drive Woodgate Business Park B32 3DB United Kingdom Tel: +44 (0)121 607 7700 Fax: +44 (0)121 607 7888

info@ishidaeurope.com

ISHIDA CZECH REPUBLIC Tel: +420 317 844 059 Fax: +420 317 844 052

info@ishidaeurope.cz

Tel: +40 (0)21 589 73 52 Fax: +40 (0)21 310 34 22 info@ishidaeurope.ro

ISHIDA FRANCE

Tel: +33 (0)1 48 63 83 83 Fax: +33 (0)1 48 63 24 29 info@ishidaeurope.fr

ISHIDA RUSSIA AND CIS Tel: +7 499 272 05 36 Fax: +7 499 272 05 37

ISHIDA GERMANY

info@ishidaeurope.com

Tel: +49 (0)791 945 160 Fax: +49 (0)791 945 1699 info@ishida.de

ISHIDA SOUTH AFRICA Tel: +27 (0)11 976 2010 Fax: +27 (0)11 976 2012

ISHIDA SWITZERLAND Tel: +41 (0)41 799 7999 Fax: +41 (0)41 790 3927


ishida@ishida.ae

ISHIDA MIDDLE EAST

Tel: +971 (0)4 299 1933

Tel: +31 (0)499 39 3675









Ishida X-ray Inspection Systems

Ishida X-ray inspection can be used at any stage in your production line to identify with the greatest accuracy and reliability when foreign bodies are contaminating your product, thus protecting your brand and reassuring your customers.

Benefits of an X-ray inspection system

X-ray inspection has several key benefits, especially for food producers, that are fundamentally linked to safety and quality:



Brand protection

Customers will trust the product



Food safety

• The food is free of foreign bodies and safe to eat



Can do much more than just finding foreign bodies:

- Counting components
- Weight estimation
- Checking fill level
- Detecting flaws such as missing or broken items
- Measuring product size
- Sealing control

All these functions in one machine lead to a cost-effective and efficient performance



Cost savings due to no product recalls and customer complaints

Fewer recalls and customer complaints lead to less fines



Confidence

• You as a supplier are using the state-of-the-art technology and can therefore be confident of quality



Due diligence / auditing

Up-to-date records of all products including rejects, with all data and images stored securely

Finds metal, glass, stone, bone, shell, rubber and dense plastics





















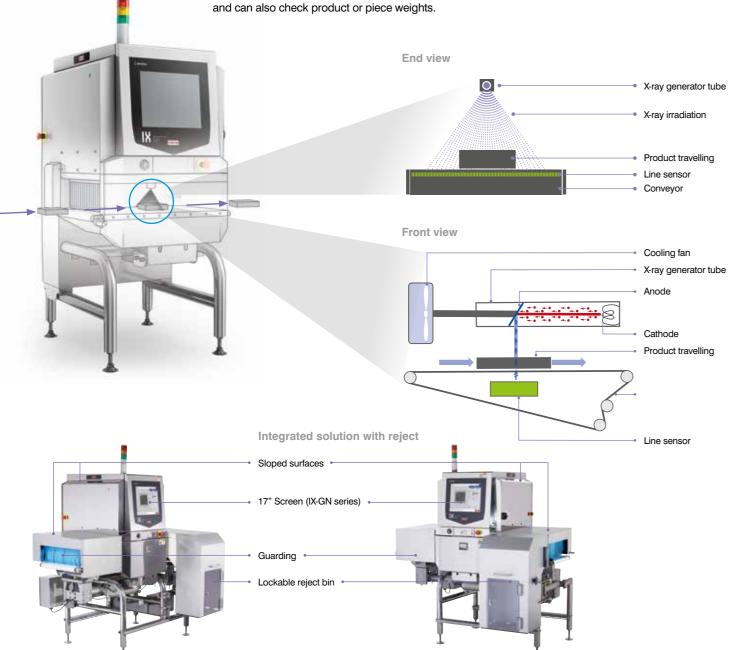
How Ishida X-ray works

X-rays are used to see through objects to get a clear picture of what is inside. Ishida X-ray inspection systems are primarily used to detect foreign bodies such as dense plastic, rubber, metal, bone, shell, stones or glass to prevent them from contaminating a product.

Principles of X-ray inspection device

X-rays are transmitted onto the product. A line sensor captures an image formed by the penetrating X-rays and a complex image analysis procedure identifies foreign material or defective/missing products.

As well as spotting any foreign bodies, X-ray machines can detect a wide range of product defects, and can also check product or piece weights.



Highly sensitive foreign body detection using Genetic Algorithm (GA) technology

What if detection is needed for multiple types of foreign bodies in one product?

Evolutionary image processing* (GA)

GA (Genetic Algorithm) is a patented technique which is used exclusively in our IX Series. It allows you to accomplish a very high detection sensitivity on your products which cannot be accomplished anywhere else.

The use of GA allows the user to optimise the X-ray machine for their own unique product characteristics. Each GA can be tuned to focus on a specific foreign body that pose an inherent risk to the product. As such, every Ishida instrument can be uniquely and easily optimised to meet your specific challenges.

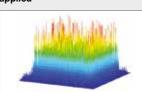
GA benefits


- Improves sensitivity and detection rate
- No need to send product or contaminant to a manufacturer's lab everything is done on site
- No need for service engineer or operator intervention

Example: detecting foreign matter in a pack of sausages

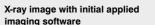


X-ray image with no algorithms applied





Unevolved image processing Foreign matter cannot be identified from the uneven profile of the sausages




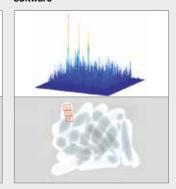
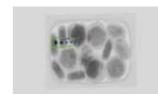


Image processing in evolution Background product effect is reduced enabling foreign bodies to be identified

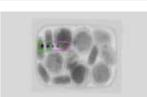
X-ray image with final imaging software



Evolved image processing
The background product effect is
further reduced enabling foreign
bodies to be identified



Without Genetic Algorithm



With Genetic Algorithm



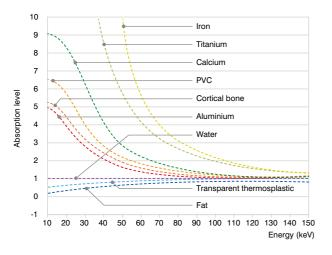
The benefits of low voltage

For contaminants of low density, such as bones in meat products, lower voltage X-rays created by using less kV show a greater difference between the elements.

Our most popular model of IX machines uses a 300W generator, which allows us to vary the kV value from 25-75kV and the current from 1-8mA (depending on the model).

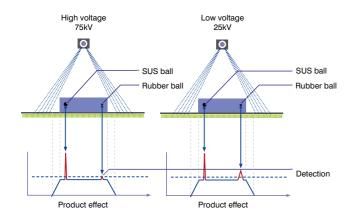
The ability to vary the KV and mA gives Ishida a strong advantage in the detection of lower density foreign bodies.

The graph below shows how different materials behave with low and high levels of energy. The lower the energy, the higher the absorption difference which leads to better detection results.



Examples with rubber ball

The image below depicts the effect of using lower voltage X-rays, with the rubber ball being more clearly visible in the right hand image, because the rubber stops a greater percentage of the X-rays penetrating through when lower energy is used.





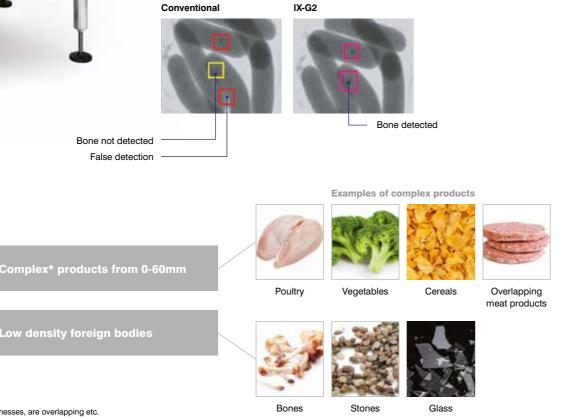


IX-G2 SERIES

Dual Energy Sensor detects what other inspection systems miss

Most effective X-ray detection of low-density objects, including bone, shell, metal, glass and rubber.

- Pinpoint detection of foreign bodies under 0.6 mm thanks to enhanced G2 technology, from shell and stone, to metal and bone.
- Accurate X-ray inspection capable of handling packaged products with uneven surfaces, granular products and overlaps.
- Ergonomic, stainless steel design, making it easy to clean.



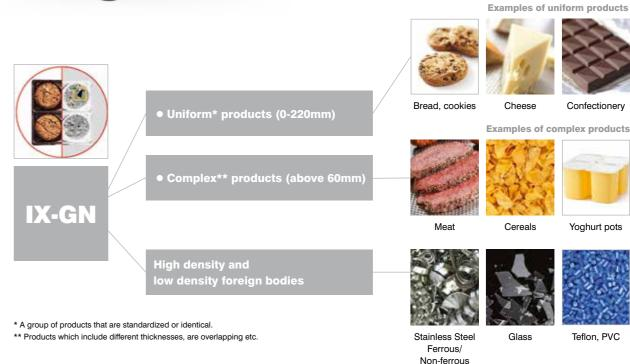


IX-GN SERIES

The definite choice for a wide range of products

GN series provides high-performance X-ray inspections for an unrivalled range of foreign matter.

- Unrivalled versatility for a wide range of packed and unpacked products.
- GA image processing automatically generates optimal sensitivity for fast and efficient product changeovers.
- Integrated air conditioning system.
- User-friendly 17" touch screen control.
- Ergonomic, stainless steel design, making it easy to clean.



IX-G2 SERIES

* Products which include different thicknesses, are overlapping etc.

For detailed information on the applications the IX-G2 series can handle,

please refer to the "Foreign Body detection matrix" table on the page 15.

IX-G2

IX-GN SERIES

For detailed information on the applications the IX-GN series can handle,

please refer to the "Foreign Body detection matrix" table on the page 15.



Thin products (0-50mm) - XX62/63

Thick products (50-150mm) - XX93

High density and low density foreign bodies

High density and

ow density foreign bodies

IX-EN SERIES

Your first step into Ishida X-ray technology

The X-ray inspection system that enhances quality control on your production line, both affordably and effectively.

- Reliable inspections suitable for uniform products.
- Easy to set up and integrate into your production line.
- User-friendly 15" touch screen control.





IX-GA-65100 SERIES

All the security of X-ray inspection for larger items

The IX-GA-65100 series machines are designed for inspection of larger product, such as large boxes or cases.

- With an inspection chamber height option of 390mm the IX-GA-65100 can inspect, for example, a 25kg (option 50kg) block of butter.
- With X-ray tube voltage of up to 100 KV, IX-GA-65100 can handle a 65cm-wide case of snack bags or a craft bag of powdered ingredients.
- Items can be up to 650mm wide.



IX-GA

Larger products



Sack of rice



Examples of larger products

High density and low density foreign bodies



Ferrous/Non-ferrous

Stones





Glass

For detailed information about IX-GA-65100 series, please refer to the "Ishida X-ray differentiation" table on the page 14.

IX-EN SERIES

For detailed information on the applications the IX-EN series can handle,

please refer to the "Foreign Body detection matrix" table on the page 15.

IX-EN

IX-GA-65100 SERIES



IX-GE-B3043

The highest level of inspection performance for bottled products

- Achieves industry leading sensitivity.
- The unique way that the Ishida side beam is designed means that no protective curtains are needed, ensuring perfect product transition.
- Automatic bottle pitch control.
- Easy-to-install in existing production lines.
- Small footprint.

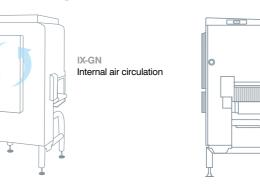


*Water receptacle option

Sealed structure for improved reliability

The system boasts airtight seals to prevent any foreign bodies from infiltrating and avoid internal faults. The stream lined air-conditioner is fitted on the main unit, for a smooth and cohesive design.

Minimal design with clean lines



Fitted with compact cooler (with 500W cooler)

Hygienic

The device is HACCP-compliant (IP66), boasting an all-stainless steel structure and waterproof inspection chamber. The protective curtains and conveyor can be removed easily without tools.

Easy removal and refitting of components

GN model is supplied with Magnetic interlock. A mechanical interlock system on other models makes the process of removing and reinstalling protective curtains extremely simple, reducing the risk of damage to the switch.






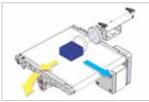


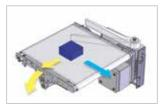
Non-contact switch (optional)

Rejector lineup

Once product with foreign body is identified, it must be rejected and moved off the main conveyor belt. Examples of some of the more commonly used reject solutions are shown below. However, the choice of rejector depends on the product and application.







13

Air Reject

Pusher Reject

Slap Arm Reject





High density and low density foreign bodies







Cartons

Examples of upright products

Stainless Steel Ferrous/Non-ferrous

Stones

For detailed information about IX-GE-B3043 series, please refer to the "Ishida X-ray differentiation" table on the page 14.

IX-GE-B3043

Ishida X-ray differentiation

	IX-EN xx62/63	IX-EN xx93	IX-GN xx43/44	IX-GA-65100	IX-GE-B3043	IX-G2 xx27
Hygiene						
Sloped surface	•	•	•		•	•
Toolless disassembling for cleaning	•	•	•	•	•	•
Machine rating	IP54	IP54	IP65	IP65	IP65	IP65
Inspection chamber rating	IP66	IP66	IP66	IP66	IP65	IP66
Mechanical interlocks	•	•		•	•	
Magnetic interlocks			•			•
Image processing						
Standard image resolution for an optimum detection on small and hard foreign bodies	•					
High image resolution for a better detection on small and hard foreign bodies		•		•	•	
Finest image resolution for an enhanced detection on small and hard foreign bodies			•			•
5 levels of customizable and powerful algorithms	•	•		•	•	
7 levels of customizable and powerful algorithms			•			•
Dual Energy technology for enhanced detection of bone and other lower density materials and improved detection in overlapping products						•
X-ray power						
Minimized power range, perfect for thinner products	•					
Optimum power range for medium sized products		•				•
Full flexible power range suitable for a wide range of products			•	•	•	
Usability						
Quick production start up time (30-90 sec)	•	•	•	•	•	•
15" Remote Control Unit (RCU)	•	•		•	•	
17" Remote Control Unit (RCU)			•			•
Interfaces for saving images and statistics	USB, CF Card, Ethernet	USB, CF Card, Ethernet	USB, CF Card, Ethernet	CF Card, Ethernet	CF Card, Ethernet	CF Card, Ethernet

All information supplied within is correct at time of publication.

Ishida Europe pursues a policy of continual improvement due to technical development. We therefore reserve the right to deviate from information, descriptions, and specifications in this publication without notice. Ishida Europe shall not be liable for errors contained herein or for incidental or consequential damages in connection with the furnishing, performance or use of this material.

Foreign body detection matrix

				Natural				
Product type	Foreign body		Metal	Glass	Rubber	Teflon	Stone	Bone
Uniform*	Dairy	Sliced cheese	• •	• •	• •	• •	•	
		Yoghurt	• •	• •	• •	• •	•	
		Ice-cream	• •	• •	• •	• •	•	
	Confectionery	Chocolate bar	• •	• •	• •	• •	•	
		Box with chocolate	• •	• •	• •	• •	•	
		Cookies	• •	• •	• •	• •		
	Meat	Minced meat	• • •	• •	• •	• •	• •	• •
		Steak	• • •	• •	• •	• •	• •	• •
		Burger	• • •	• •	• •	• •	• •	• •
	Dried fruit	Packed	• •	0 0		•	•	
		Bulk	• • •		• •	• •	• •	
Complex**	Meat	Chicken fillet	•	•	•	•	•	•
		Sausages in bag	• •	• •	• •	• •	• •	• •
		Overlapping burger	• •	• •	• •	• •	• •	• •
		Sausages in bulk	• •	• •	• •	• •	• •	• •
	Cereal	Packed	• •	• •	• •	• •	• •	• •
		Bulk	• •	• •	• •	• •	• •	• •
	Vegetables	Green bean	• •	• •	• •	• •	• •	• •
		Broccoli	• •	• •	• •	• •	• •	• •
		French fries	• •	• •	• •	• •	• •	• •
	Dried fruit	Packed	• •	• •	• •	• •	• •	• •
		Bulk	• •	• •	• •	• •	• •	• •

Key to foreign body detection:

● G2 ● GN ● EN

Optimum solution Solution allowed



15

^{*} A group of products that are standardized or identical.

^{**} Products which include different thickness, overlapping etc.